Ethernet Ports SFP POE Fiber Optic Switch

Ittelecom Optical Technology Co., Itd SFP2G8FEP 10/100Base-TX to 1000Base-LX/SX

P/N: ITT-MCP-8GE-2SFP



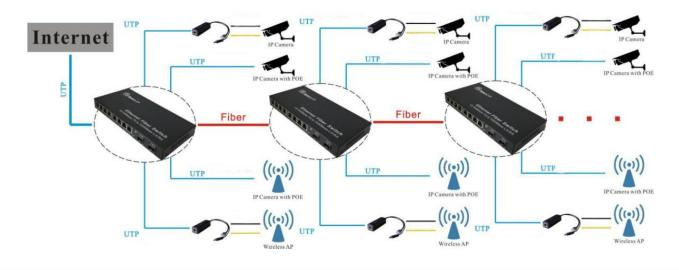
Features:

- Support the switch between 10/100Base-TX and 1000Base-SX/LX
- 2*1.25Gbps full-duplex fiber ports and 8*100M Ethernet ports with auto-negotiation function
- Support 100M speed rate, MDI/MDIX and half/fullduplex with auto-negotiation function
- Each port has the complete LED Indicator light
- Support single mode single fiber, single mode dual fiber, multi-mode dual fiber and SFP slot
- Support IEEE802.1d Spanning Tree
- Support high performance QoS function on each port
- Support broadcast storm control
- Support 48-56V voltage input
- Support 8K MAC table
- Support IEEE802.3x flow control and back pressure control
- Require no configuration and will instantly operate as soon as you power it up
- Using MARVELL industrial chips, low power consumption, stable and reliable
- Only 3.5W in full loaded conditions
- Low power consumption chip with heat sink built in to ensure longtime efficient operation
- Support POE power up to 30W for each port, support IEEE802.3af, IEEE802.3at

Description:

🏁 FC **(E** 🕢 🧐 🧊


The ITT-MCP-8GE-2SFP is an Ethernet switch designed for network monitoring. It has two 1.25Gbps fiber ports and eight 10/100Mbps Ethernet ports. It is designed with imported Marvell chip to achieve lower power consumption and high stability. It extends the transmission distance of a network from 100m to120km via copper cables. There are also many other advantages such as isolation protection, good data security, working stability and easy maintenance.

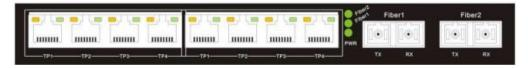


Ethernet Ports SFP POE Fiber Optic Switch

Ittelecom Optical Technology Co., Itd SFP2G8FEP 10/100Base-TX to 1000Base-LX/SX

P/N: ITT-MCP-8GE-2SFP





Technical Parameters:

Standards	IEEE802.3 10Base-T
	IEEE802.3u 100Base-TX/FX
	IEEE802.3x Flow control
	IEEE802.3z 1000Base-SX/LX
	· ·
	➢ IEEE802.3af
	IEEE802.1p QoS
	IEEE802.1d Spanning Tree
	> IEEE802.3at
Certifications	CCC, CE, FCC, RoHS
Ethernet Port	Connector: RJ45
	> Data Rate: 10/100M
	> Distance: 100m
	> UTP Type: UTP-5E or higher level
Fiber Port	Connector: SFP slot
	Data Rate: 1.25Gbps
	Distance: 550m~100km
Performance	Processing Type: Store and Forward
	MAC Table Size: 8K
	Buffer Space: 1Mbit
	➢ Back bandwidth: 5.6G



Ittelecom Optical Technology Co., Itd SFP2G8FEP 10/100Base-TX to 1000Base-LX/SX

P/N: ITT-MCP-8GE-2SFP

	➤ Time Delay: <150µs
POE	Power type: end span
	➢ Cell: 1/2+, 3/6-
	Port characteristics: 15.4W/30W
	Power supply: 65W
Power	Power type: external power supply
	➢ Input Voltage: AC100V∼240V 50/60Hz
	Connector: DC Socket
	➢ Working Voltage: 48-56V
	➢ Power Consumption: 2.2W∼3.5W
Environment	Storage Temperature: $-40 \sim 70^{\circ}$ C
	➢ Operating Temperature: -10∼55℃
	Relative Humidity: 5-90% (no condensation)
 Physical Characteristics 	Dimension: 215×107×26mm
	> Weight: 0.50kg
	Color: Metal, Black