

# Managed Layer-2 Industrial PoE Ethernet Switch 16 ETH (10/100/1000) + 4 SFP (1.25G)

E C I SO

P/N: ITT-ISWP-L2-16G4S




The ITT-ISWP-L2-16G4S is a managed L2 industrial Ethernet switch providing 16 electrical and 4 optical gigabit Ethernet ports. It supports L2 features VLAN, abundant such STP/RSTP/MSTP, ERPS,QoS, ACL, and supports Web/CLI management and third-party SNMP management. All models are with IP40 protection class and meet EMC industrial level 4 requirements. It provides wide AC voltage range of 100-240V, wide operating temperature range of -40 to the + 85°C. Each product has passed a 100% burn-in test in 85°C to ensure its quality high-reliability transmission.

All of these features make the product ideal for applications that require high-reliability transmission, such as video surveillance, tolling systems, ITS, and

- -40 to 85°C operating temperature range
- IP40 metal housing with fanless design
- Level 4 EMC Protection
- One key ring configuration
- ERPS with protection switching time < 20ms
- · WEB, Telnet, CONSOLE, EMS management

SERVICES:
Guaranteed Warranty







Network Standards	IEEE 802.3 10Base-T IEEE 802.3u 100Base-Tx IEEE 802.3ab 1000Base-T
Staridards	IEEE 802.3z 1000Base-X
Certifications	CCC, CE, FCC, RoHS
Switch Technical	MAC Table: 8K Packet buffer: 4M VLAN: 4K VLAN Mode: Acess/Trunk/Hybrid  802.1Q/port/protocol/MAC/IP subnet based VLAN; QinQ and VLAN translation; IGMP snooping v1/v2/v3, IGMP proxy, MVR; DHCP client/sever/relay LACP for port bandwdith extension, load balance; STP/RSTP/MSTP for ring protection; ERPS with protection switching time <20ms; one key ring configuration for STP/RSTP/ERPS; Loopback detection and loopback test; 8-queue QoS with SP/WRR scheduling policy; Rate limitation and traffic shapping; DLF/multicast/broadcast limitation; MAC/VLAN/IP/TCP/UDP port/ToS based ACL Dynamic MAC learning and static MAC configuration; MAC addresss learning enable/disable per port; MAC limitation per port; Fiber RDI Remote Defect Indication) alarm; Dying Gasp remote equipment fail alarm; 801.2x, RADIUS, TACACS+ HTTPS, SSH; Port mirror; RMON group 1, 2, 3, 9; SNMP v1/v2c/v3; Online upgrade and dual-Image firmware; Configuration backup and restore; CONSOLE and telnet for CLI management; WEB management;
Interface	<ul> <li>Console Ports: 1 RS-232 (RJ45)</li> <li>Optical Ports: 4 1000Base-X (SFP)</li> <li>Electrical Ports: 16 10/100/1000Base-T (RJ45)</li> </ul>

SERVICES: Guaranteed Warranty



Telecom

Email: mailto:sale@ittelecom.co

Website: <u>ittelecom.co</u> Skype: <u>ittelecomco</u>



	Power LED: PWR	
LED indicator	Interface LED: RJ45(Link&ACT) ,	
	Fiber(Link&ACT)	
MTBF	360,000 hrs	
Machinery Standard	> IEC60068-2-6 (Vibration)	
	> IEC60068-2-27 (Shock)	
	➤ IEC60068-2-32 (Free Fall)	
Power	Power Terminal: 10 A plug	
	Full load power consumption: < 20W	
	Overload Protection: Support	
	Redundancy Protection: Support	
	Housing: Metal, fanless	
	Protection Class: IP40	
Physical	Dimensions: 44.5mm x 280mm x 200mm(W×H×D)	
	Weight: 2.5kg	
	Mounting: Rack mounting	
	Operating Temperature: -40 to 85°C	
Environment	Storage Temperature: -45 to 85°C	
	Ambient Relative Humidity: 5 to 95% (non-condensing)	
	➤ EMI:	
	FCC CFR47 Part 15, EN55022/CISPR22, Class A	
Industrial	> EMS:	
	► IEC61000-4-2 (ESD): ±8kV (contact), ±15kV (air)	
	<ul> <li>IEC61000-4-3 (RS): 10V/m (80MHz-2GHz)</li> <li>IEC61000-4-4 (EFT): Power Port: ±4kV; Data Port: ±2kV</li> </ul>	
	► IEC61000-4-4 (EF1). Fower Fort. ±4kV, Data Fort. ±2kV/ ► IEC61000-4-5 (Surge): Power Port: ±2kV/DM, ±4kV/CM;	
Standard	Data Port: ±2kV	
	► IEC61000-4-6 (CS): 3V (10kHz-150kHz); 10V (150kHz-	
	80MHz)	
	FIEC61000-4-16 (Common mode conduction): 30V (cont.),	
	300V (1s)	
	\ /	






Website: <a href="mailto:ittelecom.co">ittelecom.co</a>
Skype: <a href="mailto:sale@ittelecom.co">ittelecom.co</a>
Email: <a href="mailto:sale@ittelecom.co">mailto:sale@ittelecom.co</a>



Product model	ITT-ISWP-L2-16G4S
Product descriptions	16*10/100/1000Base-T(RJ45) + 4*1000Base-X(SFP),
	managed layer-2 industrial Ethernet switch,
	100-240VAC

#### **Eatrh Protection**

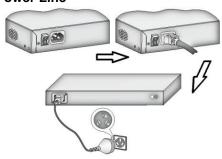
#### **Power Input**

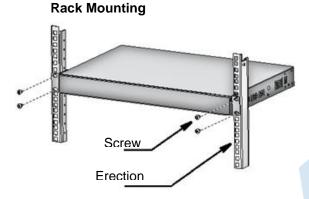


AC-DC power module Input Range: 100-240VAC



#### **AC Power Line**





SERVICES:
Guaranteed Warranty



