

Unmanaged Industrial Ethernet Switch

Unmanaged Industrial Ethernet Switch



P/N: ITT-SW3912



The ITT-SW3912 provides 4 electrical Fast Ethernet ports and 4 optical Fast Ethernet port. All models are with IP40 protection class and meet EMC industrial level 4 requirements. It provides 12-36 VDC wide voltage range power inputs, DIN rail mounting, wide operating temperature range of -40 to the +85°C. In addition to its compact size for space-saving installation, each product has passed a 100% burn-in test in 85°C to ensure its quality. All of these features make the product ideal for

require

transmission, such as video surveillance, tolling

high-reliability

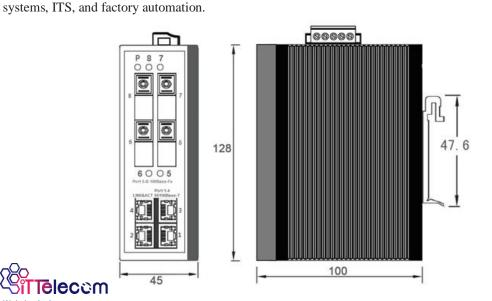
that

applications

Email: mailto:sale@ittelecom.co

- 12-36VDC wide voltage range power inputs
- As low as 2 watts load power consumption
- -40 to 85°C operating temperature range
- IP40 protection class with metal housing
- Fanless design
- Level 4 EMC Protection







Unmanaged Industrial Ethernet Switch



Standards	IEEE 802.3 10Base-T IEEE 802.3u 100Base-Tx 100Base-Fx	
Certifications	CCC, CE, FCC, RoHS	
Switch Properties	 MAC Table: 1K Packet Buffer: 448K Packet Forwarding Rate: 1.1904Mpps Switching Delay: <5us 	
Interface	 Optical Ports: 4*100Base-Fx (FC/SC/ST optional) Electrical Ports: 4*10/100Base-Tx (RJ45) 	
LED indicator	 Power LED: PWR Interface LED: RJ45 (Link&ACT) Fiber: F (Link&ACT) 	
MTBF	360,000 hrs	
Power	 Power Terminal: 5-pin 3.81mm-spacing plug-in terminal block Power input: 12-36V DC Full load power consumption: <5W Overload Protection: Support Reverse Connection Protection: Support Redundancy Protection: Support 	
Physical Characteristics	 Housing: Metal, fanless Protection Class: IP40 Dimensions: 45mm x 128mm x 100mm (W×H×D) Weight: 0.55kg Mounting: DIN-Rail or Panel mounting 	
Environmental Limits	 Operating Temperature: -40 to 85°C Storage Temperature: -45 to 85°C Ambient Relative Humidity: 5 to 95% (non-condensing) 	

SERVICES:
Guaranteed Warranty







Unmanaged Industrial Ethernet Switch

Industrial Standard	>	EMI:
	\triangleright	FCC CFR47 Part 15, EN55022/CISPR22, Class A
	\triangleright	EMS:
	\triangleright	IEC61000-4-2 (ESD): ±8kV (contact), ±15kV (air)
	\triangleright	IEC61000-4-3 (RS): 10V/m (80MHz-2GHz)
	\triangleright	IEC61000-4-4 (EFT): Power Port: ±4kV; Data Port: ±2kV
	\triangleright	IEC61000-4-5 (Surge): Power Port: ±2kV/DM, ±4kV/CM;
		Data Port: ±2kV
	\triangleright	IEC61000-4-6 (CS): 3V (10kHz-150kHz); 10V (150kHz-
		80MHz)
	\triangleright	IEC61000-4-16 (Common mode conduction): 30V (cont.),
		300V (1s)
	\triangleright	Machinery:
	\triangleright	IEC60068-2-6 (Vibration)
	\triangleright	IEC60068-2-27 (Shock)
	>	IEC60068-2-32 (Free Fall)
	•	

Product model	ITT-SW3912
Product descriptions	4*10/100Base-TX+4*100Base-FX
	Unmanaged Industrial Ethernet Switch
	Din-Rail and Wall mounted installation
	12-36VDC power input

Power Terminal

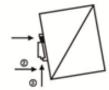


- 5-pin 3.81mm-spacing plug-in terminal
- 12V-36VDC wide voltage input
- P1&P2 dual power input
- Reverse protection

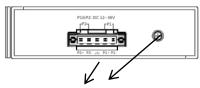
Din-Rail







Earth Protection



Ground terminal or screw

Wall mounting





SERVICES:



Skype: ittelecom.co
Email: mailto:sale@ittelecom.co